

Technical Data Sheet 0805 Package Chip LED(1.0mm Height)

17-21/S2C-AN1P2B/3T

Features

- Package in 8mm tape on 7" diameter reel.
- Compatible with automatic placement equipment.
- Compatible with infrared and vapor phase reflow solder process.
- Mono-color type.
- Pb-free.
- The product itself will remain within RoHS complaint version.

Descriptions

- The 17-21 SMD LED is much smaller than lead frame type components, thus enable smaller board size, higher packing density, reduced storage space and finally smaller equipment to be obtained.
- Besides, lightweight makes them ideal for miniature applications. etc.

Applications

- Backlighting in dashboard and switch.
- Telecommunication: indicator and backlighting in telephone and fax.
- Flat backlight for LCD, switch and symbol.
- General use.

Device Selection Guide

Part No.	Chip	Emitted Color	Resin Color	
	Material	Emitted Color		
17-21/S2C-AN1P2B/2T	AlGaInP	Brilliant Orange	Water Clear	





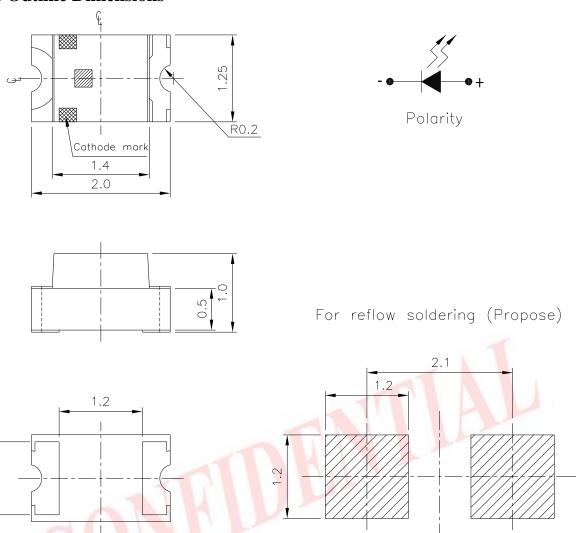
Everlight Electronics Co., Ltd. http://www.everlight.com Rev. 2 Page: 1 of 10 Device No: DSE-0000658 Prepared date: 07-May -2009

Prepared by: Cheng Dejiang Revision Release Date: 2009-05-12 20:20:26.0 : 2



17-21/S2C-AN1P2B/3T

Package Outline Dimensions



Note: The tolerances unless mentioned is ± 0.1 mm ,Unit = mm

Everlight Electronics Co., Ltd.

Device No: DSE-0000658

1.05

Revision : 2

LifecyclePhase:正式發行

Prepared date: 07-May -2009 Release Date:2009-05-12 20:20:26.0

http://www.everlight.com

Page: 2 of 10 Prepared by: Cheng Dejiang

Expired Period: Forever

Rev. 2



17-21/S2C-AN1P2B/3T

Absolute Maximum Ratings (Ta=25

Parameter	Symbol	Rating	Unit
Reverse Voltage	V_R	5	V
Forward Current	I_{F}	25	mA
Peak Forward Current (Duty 1/10 @1KHz)	$ m I_{FP}$	60	mA
Power Dissipation	P_d	60	mW
Electrostatic Discharge(HBM)	ESD	2000	V
Operating Temperature	Topr	-40 ~ +85	
Storage Temperature	Tstg	-40 ~ +90	
Soldering Temperature	Tsol	Reflow Soldering: 260 for 10 sec. Hand Soldering: 350 for 3 sec.	1

Electro-Optical Characteristics (Ta=25)

Parameter	Symbol	Min.	Тур.	Max.	Unit	Condition	
Luminous Intensity	I_{V}	28.5	171	72.0	mcd		
Viewing Angle	2θ _{1/2}	14-1	140		deg		
Peak Wavelength	λ_{p}	/ L	611		nm	Y 20 A	
Dominant Wavelength	$\lambda_{ m d}$	600.5		612.5	nm	I _F =20mA	
Spectrum Radiation Bandwidth	λ		17		nm		
Forward Voltage	V_{F}	1.75		2.35	V		
Reverse Current	I_R			10	μΑ	$V_R=5V$	

Notes:

1.Tolerance of Luminous Intensity ±11%

2.Tolerance of Dominant Wavelength ±1nm

3.Tolerance of Forward Voltage ±0.1V

Everlight Electronics Co., Ltd. http://www.everlight.com Rev. 2 Page: 3 of 10

Device No: DSE-0000658 Prepared date: 07-May -2009 Prepared by: Cheng Dejiang

Revision: 2 Release Date: 2009-05-12 20:20:26.0



17-21/S2C-AN1P2B/3T

Bin Range Of Luminous Intensity

		<u> </u>			
Bin	Min	Max	Unit	Condition	
N1	28.5	36.0			
N2	36.0	45.0	,	I -20 A	
P1	45.0	57.0	mcd	I _F =20mA	
P2	57.0	72.0			

Bin Range Of Dom. Wavelength

Group	Bin	Min	Max	Unit	Condition	
A	D8	600.5	603.5			
	D9	603.5	606.5		1 20 4	
	D10	606.5	609.5	nm	I _F =20mA	
	D11	609.5	612.5		. 1	

Bin Range Of Forward Voltage

Group	Bin	Min	Max	Unit	Condition	
	0	1.75	1.95			
В	1	1.95	2.15	V	$I_F=20mA$	
	2	2.15	2.35			

Notes:

1. Tolerance of Luminous Intensity ±11%

2. Tolerance of Dominant Wavelength ±1nm

3.Tolerance of Forward Voltage ±0.1V

Everlight Electronics Co., Ltd. http://www.everlight.com Rev. 2 Page: 4 of 10

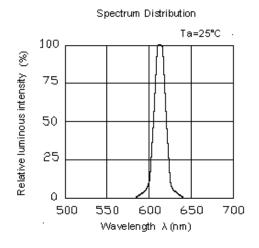
Device No: DSE-0000658 Prepared date: 07-May -2009 Prepared by: Cheng Dejiang

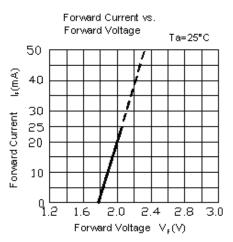
Revision: 2 Release Date: 2009-05-12 20:20:26.0

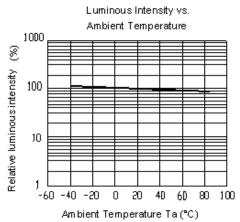


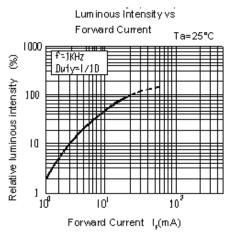
17-21/S2C-AN1P2B/3T

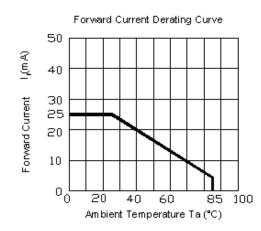
Typical Electro-Optical Characteristics Curves

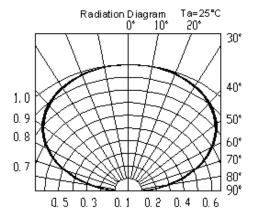












Everlight Electronics Co., Ltd. http://www.everlight.com Rev. 2 Page: 5 of 10

Device No: DSE-0000658 Prepared date: 07-May -2009 Prepared by: Cheng Dejiang

Revision: 2 Release Date: 2009-05-12 20:20:26.0




17-21/S2C-AN1P2B/3T

Label explanation

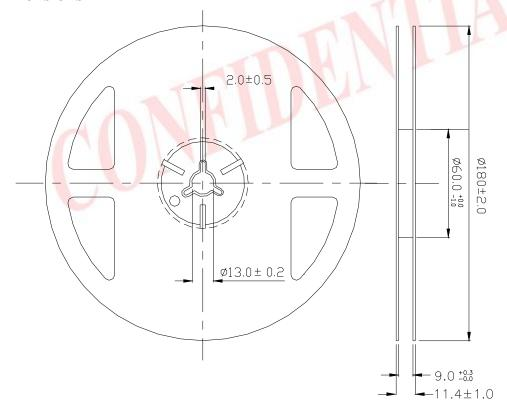
CAT: Luminous Intensity Rank

HUE: Dom. Wavelength Rank

REF: Forward Voltage Rank



Reel Dimensions



Note: The tolerances unless mentioned is ± 0.1 mm, Unit = mm

Everlight Electronics Co., Ltd.

Device No: DSE-0000658

Revision : 2

LifecyclePhase:正式發行

http://www.everlight.com

Rev. 2

Page: 6 of 10

Prepared date: 07-May -2009

Prepared by: Cheng Dejiang

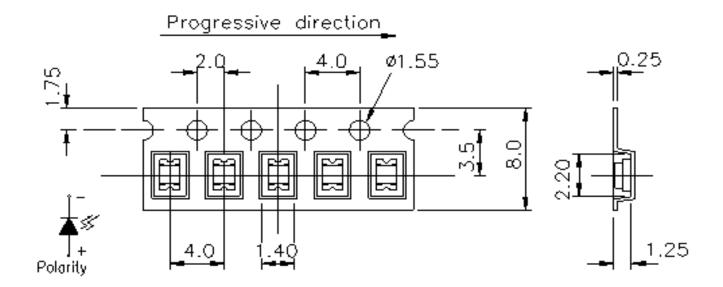
Release Date:2009-05-12 20:20:26.0

Expired Period: Forever



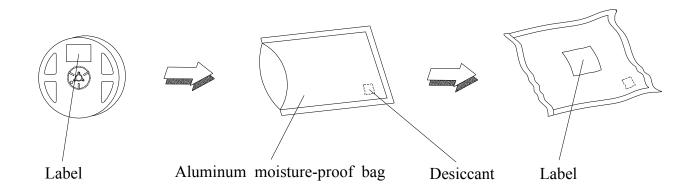
17-21/S2C-AN1P2B/3T

Carrier Tape Dimensions: Loaded quantity 3000 PCS per reel



Note: The tolerances unless mentioned is ± 0.1 mm, Unit = mm

Moisture Resistant Packaging



Everlight Electronics Co., Ltd.

: 2

Revision

Device No: DSE-0000658 Prepared dat

Prepared date: 07-May -2009

http://www.everlight.com

Prepared by: Cheng Dejiang Release Date:2009-05-12 20:20:26.0

Page: 7 of 10

Rev. 2



17-21/S2C-AN1P2B/3T

Reliability Test Items And Conditions

The reliability of products shall be satisfied with items listed below.

Confidence level: 90%

LTPD: 10%

No.	Items	Test Condition	Test Hours/Cycles	Sample Size	Ac/Re
1	Reflow Soldering	Temp.: 260 ±5 Min. 5sec.	6 Min.	22 PCS.	0/1
2	Temperature Cycle	H:+100 15min ∫ 5 min L:-40 15min	300 Cycles	22 PCS.	0/1
3	Thermal Shock	H: $+100$ 5min $\int 10 \sec$ L: -10 5min	300 Cycles	22 PCS.	0/1
4	High Temperature Storage	Temp. : 100	1000 Hrs.	22 PCS.	0/1
5	Low Temperature Storage	Temp. : -40	1000 Hrs.	22 PCS.	0/1
6	DC Operating Life	IF = 20 mA	1000 Hrs.	22 PCS.	0/1
7	High Temperature / High Humidity	85 / 85%RH	1000 Hrs.	22 PCS.	0/1

Everlight Electronics Co., Ltd. http://www.everlight.com Rev. 2 Page: 8 of 10

Device No: DSE-0000658 Prepared date: 07-May -2009 Prepared by: Cheng Dejiang

Revision : 2 Release Date:2009-05-12 20:20:26.0



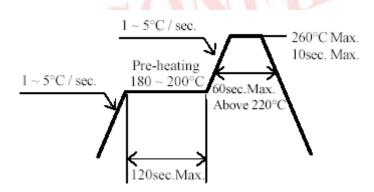
17-21/S2C-AN1P2B/3T

Precautions For Use

1. Over-current-proof

Customer must apply resistors for protection, otherwise slight voltage shift will cause big current change (Burn out will happen).

- 2. Storage
- 2.1 Do not open moisture proof bag before the products are ready to use.
- 2.2 Before opening the package, the LEDs should be kept at 30 or less and 90%RH or less.
- 2.3 After opening the package: The LED's floor life is 1 year under 30 or less and 60% RH or less. If unused LEDs remain, it should be stored in moisture proof packages.
- 2.4 If the moisture absorbent material (silica gel) has faded away or the LEDs have exceeded the storage time, baking treatment should be performed using the following conditions. Baking treatment: 60±5 for 24 hours.
- 3. Soldering Condition
 - 3.1 Pb-free solder temperature profile



- 3.2 Reflow soldering should not be done more than two times.
- 3.3 When soldering, do not put stress on the LEDs during heating.
- 3.4 After soldering, do not warp the circuit board.

Everlight Electronics Co., Ltd.

: 2

Revision

http://www.everlight.com Device No: DSE-0000658

Prepared date: 07-May -2009 Prepared by: Cheng Dejiang

LifecyclePhase:正式發行 **Expired Period: Forever**

Release Date: 2009-05-12 20:20:26.0

Page: 9 of 10

Rev. 2



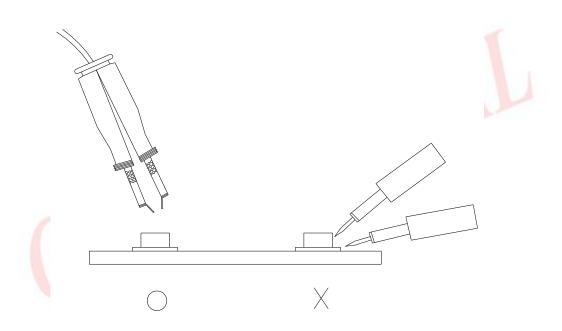
17-21/S2C-AN1P2B/3T

4. Soldering Iron

Each terminal is to go to the tip of soldering iron temperature less than 350 for 3 seconds within once in less than the soldering iron capacity 25W. Leave two seconds and more intervals, and do soldering of each terminal. Be careful because the damage of the product is often started at the time of the hand solder.

5.Repairing

Repair should not be done after the LEDs have been soldered. When repairing is unavoidable, a double-head soldering iron should be used (as below figure). It should be confirmed beforehand whether the characteristics of the LEDs will or will not be damaged by repairing.



EVERLIGHT ELECTRONICS CO., LTD.

Office: No 25, Lane 76, Sec 3, Chung Yang Rd,

Tucheng, Taipei 236, Taiwan, R.O.C

Tel: 886-2-2267-2000, 2267-9936

Fax: 886-2267-6244, 2267-6189, 2267-6306

http://www.everlight.com

Everlight Electronics Co., Ltd.

http://www.everlight.com

Rev. 2 Page: 10 of 10

Device No: DSE-0000658

Prepared date: 07-May -2009 Prepared by: Cheng Dejiang Release Date: 2009-05-12 20:20:26.0

Expired Period: Forever

: 2 LifecyclePhase:正式發行

Revision